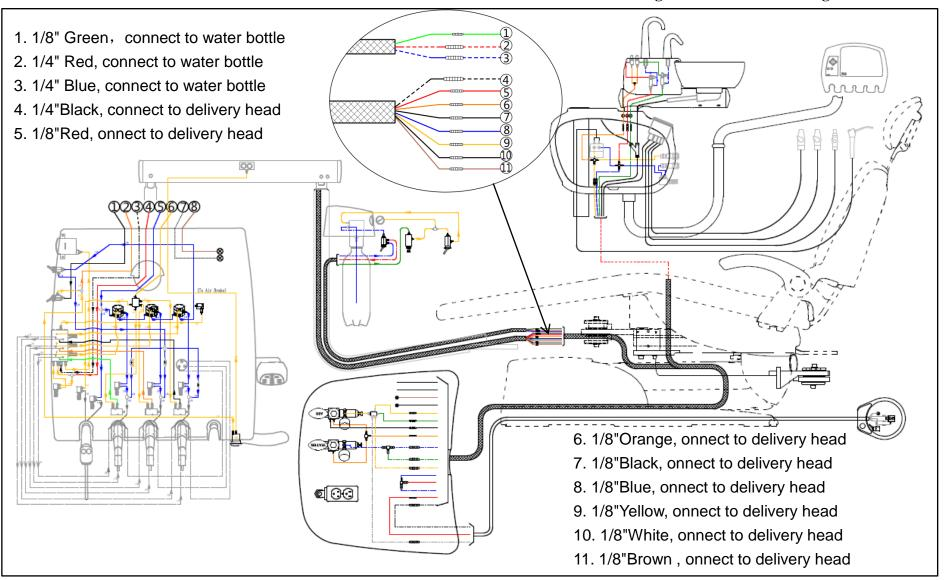
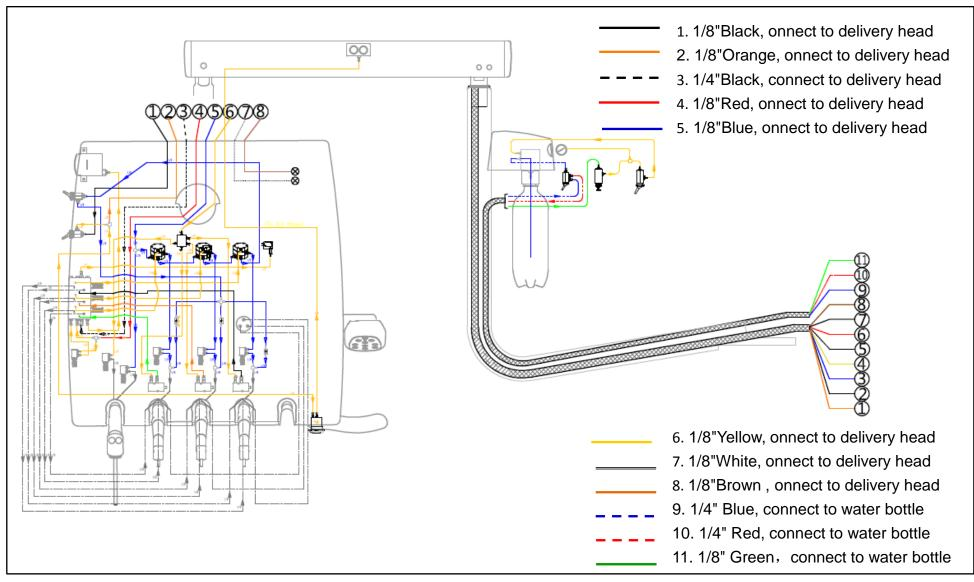
7. Water & Air diagrams

Figure 46 Water & Air diagrams



P/N:8024061

Figure 47 Water & air diagrams of Beyond401 (delivery head)

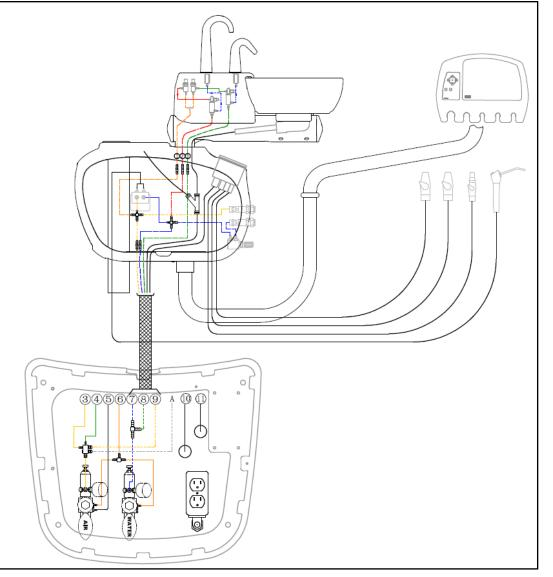


P/N:8024061

Installation Manual of Beyond401 Delivery System

Figure 48 Water & air diagrams of Beyond401 (water unit)

- 3. 1/8" yellow, connect to delivery system
- 4. 1/8" green, connect to delivery system
- 5. 1/8" black, connect to delivery system
- 6. 1/8" orange, connect to delivery system
- 7. 1/4" blue, connect to side box
- 8. 1/4" green, connect to side box
- 9. 1/4" Yellow, connect to side box
- 10. Drainage pipe, connect to cuspidor
- 11. Drainage pipe, connect to filter
- A.Pipe for foot control



P/N:8024061